MARINE SEWAGE TREATMENT SYSTEMS

















IMO MEPC.227(64) SEWAGE TREATMENT PLANTS

Sc

COAST GUARD APPROVED TYPE II MARINE SANITATION DEVICES



MARINE SEWAGE TREATMENT SYSTEMS

Headhunter's team of engineers, fabricators, and wastewater specialists combine to deliver the most innovative and efficient treatment solutions in the categories of Sewage Treatment Plant, Physical Chemical Marine Sanitation Device, and Biological Marine Sanitation Device. Whether it's a space-saving modular unit designed for the bilge of a large megayacht, or a skid-mounted turnkey package complete with all accessories for a jack up rig or fixed platform the Headhunter team is ready to take on the challenge.

SEWAGE TREATMENT PLANT - IMD MEPC.227(64)

The TIDALWAVE HMX® Sewage Treatment Plant (STP) are approved for worldwide compliance with the IMO Resolution MEPC.227(64). Designed for quick starts and stops with the push of a button, the TIDALWAVE HMX system utilizes chemically enhanced coagulation and flocculation in a biological clarifier, followed by electrolytic through Auto Clor Sodium Hypochlorite Generator in a breakpoint disinfection, and tertiary polishing with granular activated carbon with optional bisulfite injection (at user's request).



PGs 2-14

CUSTOM TREATMENT SYSTEMS

PGs 15-18

PHYSICAL CHEMICAL MARINE SANITATION DEVICE

TIDALWAVE HMX® are U.S. Coast Guard certified Type II Marine Sanitation Devices (MSDs) in accordance with 33CFR Part 159. These systems are recommended for US Flagged vessels over 65 feet long. These systems provide automated state of the art processing of onboard sewage. Designed for quick starts and stops with the push of a button, the TIDALWAVE HMX® system uses chemical oxidation, hydro-maceration and patented cross flow separation techniques to thoroughly destroy influent biomass.

PGs 19-23



BIOLOGICAL MARINE SANITATION DEVICE

TIDALWAVE® aerobic biological sewage treatment systems are U.S. Coast Guard certified Type II Marine Sanitation Devices (MSD) in accordance with 33CFR Part 159. These systems are recommended for US Flagged vessels over 65 feet long. The biological process is simple, reliable, and efficient. The system makes good environmental sense by working with nature to accelerate the normal biological process.



| | PGs 24-25 |
|-------------------------|-----------|
| CONTROL PANELS | PGs 26-27 |
| WASTE WATER ACCESSORIES | PGs 28-30 |
| WASTE WATER PUMPS | PGs 30-33 |
| HOSE | PG 33 |

CONSUMABLES PG 34

The Definition of Sewage Treatment Plant (STP)

Sewage Treatment Plants are governed by the International Maritime Organization, IMO. The IMO is the United Nations agency responsible for the safety and security of shipping and the prevention of marine pollution by ships.

The International Convention for the Prevention of Pollution from Ships (MARPOL) is the main convention covering the prevention of pollution by ships. MARPOL currently includes six Annexes covering oil, noxious liquids, harmful substances, sewage, garbage, and air pollution. Annex IV covers pollution by sewage and entered into force on 27 September 2008.

According to Regulation 2 the provisions of Annex IV apply to the following ships engaged in international travel;

- Ships larger than 400 gross tonnage
- Ships less than 400 gross tonnage certified to carry more than 15 persons, where a "person" is defined as a member of the crew and passengers.

According to Regulation 9, every ship which is required to comply with Annex IV shall be equipped with one of the following sewage systems;

- A sewage treatment plant type approved according to the performance standards of MEPC.227(64).
- A temporary sewage storage tank and a comminuting and disinfecting system.
- A sewage holding tank equipped with visual level indication of the capacity to the satisfaction of the Administration for the retention of all sewage.

According to Regulation 11, the discharge of sewage into the sea is prohibited except when;

- The ship has in operation an approved sewage treatment plant or
- The ship is discharging comminuted & disinfected sewage using an approved system more than 3 miles from nearest land or
- The sewage is discharged more than 12 miles from the nearest land at a moderate rate when the speed of the vessel is greater than 4 knots

US Flagged vessels are obliged to comply with the Clean Water Act and must install a US Coast Guard Approved Marine Sanitation Device (MSD). The Tidal Wave HMX 6000 to 9000 series are US Coast Guard Approved MSDs according to 33CFR Part 159 and IMO type approved Sewage Treatment Plants according to IMO resolution MEPC.227(64).

Tidalwave HMX STP Specifications

| | Hydraulic Loading Capacity | | Organic Load | ing Capacity | Maximum Personnel Complement | | |
|---------------|----------------------------|-----------|---------------|--------------|------------------------------|--------------------|--|
| | US Gal/day | liter/day | lb/day kg/day | | Black Water Only | Black & Grey Water | |
| TW-HMX-6*01 | 600 | 2300 | 4.8 | 2.2 | 27 | 13 | |
| TW-HMX-6*01LP | 600 | 2300 | 4.8 | 2.2 | 27 | 13 | |
| TW-HMX-6*02 | 1 200 | 4500 | 9.6 | 4.4 | 53 | 27 | |
| TW-HMX-6*02LP | 1,200 | 4500 | 9.6 | 4.4 | 53 | 27 | |
| TW-HMX-6*03 | 1 800 | 6800 | 14.4 | 6.5 | 80 | 40 | |
| TW-HMX-6*03LP | 1,800 | 6800 | 14.4 | 0.5 | 80 | 40 | |
| TW-HMX-6*04 | 2,000 | 7600 | 16 | 7.3 | 89 | 44 | |
| TW-HMX-6*04LP | 2,000 | 7600 | 16 | 7.5 | 69 | 44 | |
| TW-HMX-7*03 | 3,600 | 13,600 | 28.8 | 13.1 | 160 | 80 | |
| TW-HMX-7*05 | 5,000 | 18,900 | 40 | 18.1 | 222 | 111 | |
| TW-HMX-8*03 | 10,000 | 37,900 | 80 | 36.3 | 444 | 222 | |
| TW-HMX-8*05 | 15,000 | 56,800 | 120 | 54.4 | 667 | 333 | |
| TW-HMX-9*02 | 20,000 | 75,700 | 160 | 72.6 | 889 | 444 | |

Substitute * for construction material

0 = HDPE - Plastic process tanks

1 = Aluminum - 5086 Marine grade aluminum / epoxy coating

2 = Steel - A36 Alloy (other alloys available upon request) / epoxy coating





- USCG CERTIFIED AND BUREAU VERITAS APPROVED TO IMO MEPC.227(64) STANDARD FOR WORLD WIDE ACCEPTANCE
- PATENTED CROSS-FLOW SEPARATION TECHNIQUE
- LOW MAINTENANCE
- QUIET, ODOR FREE PERFORMANCE
- EASY & AUTOMATIC OPERATION WITH PROGRAMMABLE FEATURES
- CONSTRUCTED OF TOUGH, CORROSION RESISTANT MATERIALS
- SMALL FOOTPRINT & LIGHTWEIGHT DESIGN
- CAPACITIES UP TO 75,700 LITERS PER DAY
- PLC WITH COLOR TOUCH SCREEN DISPLAYS AND AUTOMATES ALL VESSEL WASTE TANKS INTO MSD
- PLC AUTOMATION AVAILABLE

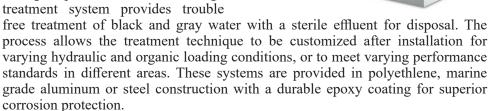
TIDALWAVE HMX Sewage Treatment Plant

The TIDALWAVE HMX® compact sewage treatment systems are U.S. Coast Guard certified Type II Marine Sanitation Devices that are also IMO Approved for worldwide compliance with MEPC.227(64). Standard models are available to treat up to 20,000 US Gallons per day (75.7 cubic meters per day). These systems provide automated processing of onboard sewage.

Designed for quick starts and stops with the push of a button, the TIDALWAVE HMX system uses floculant settling, chemical oxidation, hydromaceration and patented crossflow separation techniques to thoroughly destroy influent biomass. This is all done without the need for an additional sludge retention tank onboard.

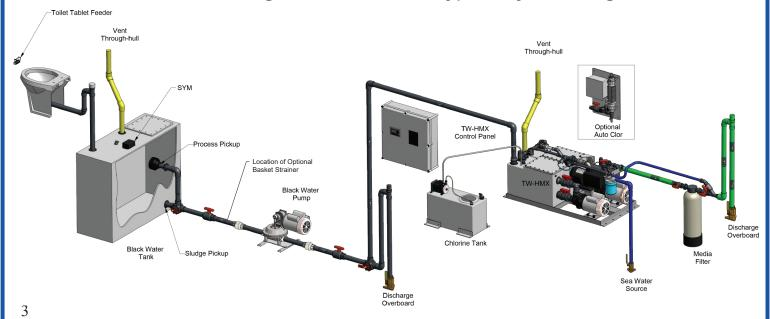


The optional Electrolytic system generates sodium hypochlorite on location from seawater or brine, thus eliminating consumable chlorine during operation. The six-stage treatment system provides trouble






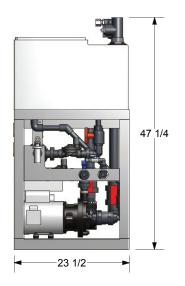
TW-HMX Sewage Treatment Plant Typical System Diagram

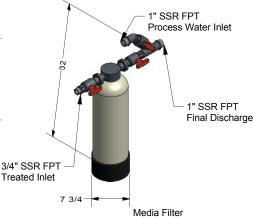


TW-HMX-6001 **Standard Specifications**



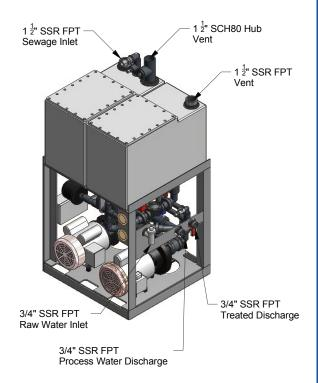







Overall Dimensions:

Length: 27.5" (699mm) Width: 23.5" (597mm) Height: 47.25" (1200mm)







Rated Capacity: Hydraulic Load: Organic load:

Chemical Pump

600 Gallons per day 2.2 Kg/day

ChlorineTank

Dry Weight: Max Operational Weight: 300 Lbs. 1000 Lbs.

Sewage Inlet: 1.5" SSR FPT (Stainless Steel Reinforced Female Pipe Thread)

Discharge: 3/4" SSR FPT

1.5" SSR FPT, 1.5" SCH80 Hub Vents:

Raw Water Inlet: 3/4" SSR FPT

Construction Method: 1/4" 5083 Aluminum and HDPE

Coating: 2 Part Urethane Maximum Test Pressure: 5psi (207mbar) Operating temperature: 32°F-120°F (0°C-49°C) Max Pitch/Roll Angle: 22.5° Maximum

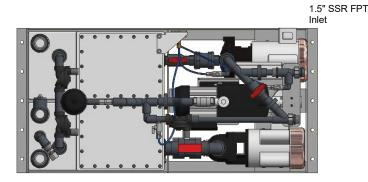
System Power

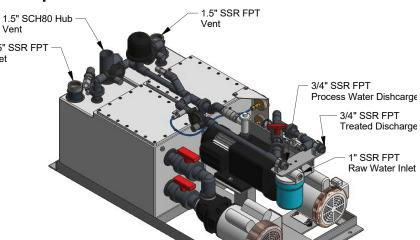
Input Power:

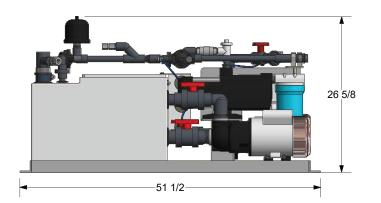
110-120VAC, 1Ø, 60hz 220-240VAC, 1Ø, 50/60hz 208-230VAC, 3Ø, 60hz 380-415VAC, 3Ø, 50hz 460-480VAC, 3Ø, 60hz

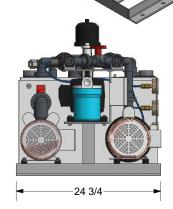


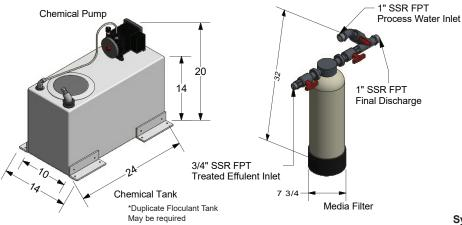
TW-HMX-6001LP **Standard Specifications**











-24 1/2 **◄**8 1/2► Control Panel

Rated Capacity: Hydraulic Load: Organic load:

Dry Weight:

600 Gallons per day

2.2 Kg/day

200 Lbs. 450 Lbs.

Sewage Inlet:

Max Operational Weight:

1.5" SSR FPT (Stainless Steel Reinforced Female Pipe Thread)

Discharge: 3/4" SSR FPT

1.5" SSR FPT 1.5" SCH80 Hub Vents:

Raw Water Inlet: 1" SSR FPT

1/4" 5083 Aluminum and HDPE Construction Method:

Coating: 2 Part Urethane 5psi (207mbar) 32°F-120°F (0°C-49°C) Maximum Test Pressure: Operating temperature: Max Pitch/Roll Angle: 22.5° Maximum

System Power Overall Dimensions:


Length: 51.5" (1308mm) Width: 24.75" (629mm) Height: 26.625 (676mm)

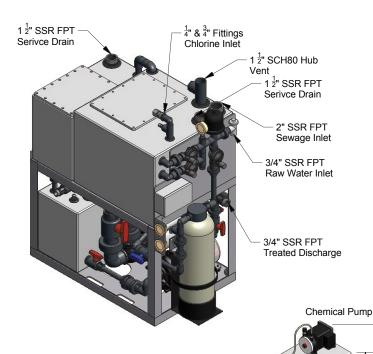
Input Power:

110-120VAC, 1Ø, 60hz 220-240VAC, 1Ø, 50/60hz 208-230VAC, 3Ø, 60hz 380-415VAC, 3Ø, 50hz 460-480VAC, 3Ø, 60hz

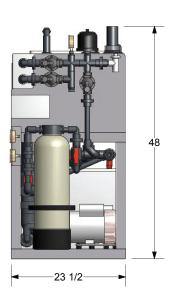


TW-HMX-6004 Standard Specifications










Overall Dimensions: Length: 44" (1753mm) Width: 23.5" (597mm)

Height: 48" (1219mm)



System Power

Input Power:

110-120VAC, 1Ø, 60hz 220-240VAC, 1Ø, 50/60hz 208-230VAC, 3Ø, 60hz 380-415VAC, 3Ø, 50hz 460-480VAC, 3Ø, 60hz

14

Rated Capacity:
Hydraulic Load:
Organic load:
2000 Gallons per day
7.3 Kg/day

Dry Weight: 300 Lbs. Max Operational Weight: 1000 Lbs.

Sewage Inlet: 2" SSR FPT (Stainless Steel Reinforced Female Pipe Thread)

Discharge: 3/4" SSR FPT

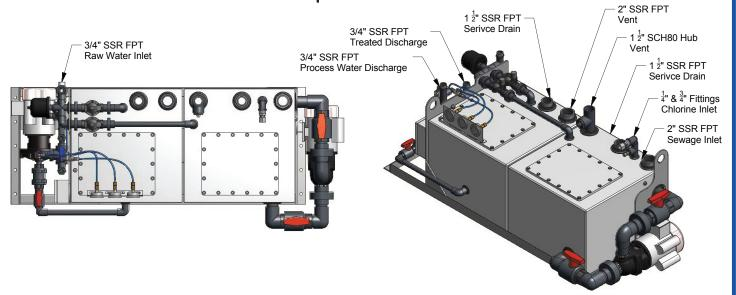
Vents: 1.5" SSR FPT, 1.5" SCH80 Hub

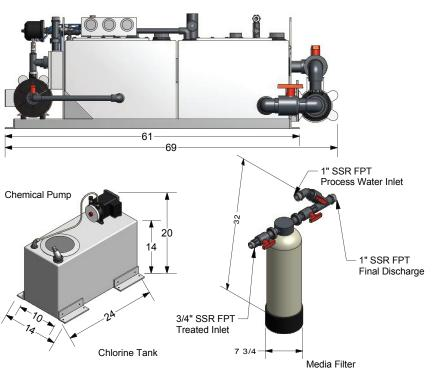
Raw Water Inlet: 3/4" SSR FPT

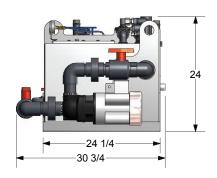
Construction Method: 1/4" 5083 Aluminum and HDPE

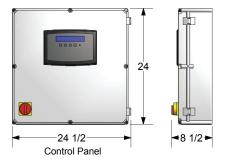
Coating: 2 Part Urethane
Maximum Test Pressure: 5psi (207mbar)
Operating temperature: 32°F-120°F (0°C-49°C)
Max Pitch/Roll Angle: 22.5° Maximum

TW-HMX-6004LP Standard Specifications









Rated Capacity:

Hydraulic Load: 2000 Gallons per day
Organic load: 7.3 Kg/day

Dry Weight: 300 Lbs. Max Operational Weight: 1000 Lbs.

Sewage Inlet: 2" SSR FPT (Stainless Steel Reinforced Female Pipe Thread)
Discharge: 3/4" SSR FPT

Vents: 1.5" SSR FPT, 1.5" SCH80 Hub Raw Water Inlet: 3/4" SSR FPT

Construction Method: 1/4" 5083 Aluminum and HDPE

Coating:

Maximum Test Pressure:
Operating temperature:
Max Pitch/Roll Angle:

2 Part Urethane
5psi (207mbar)
32°F-120°F (0°C-49°C)
22.5° Maximum

System Power

Input Power:

Overall Dimensions: Length: 69" (1753mm) Width: 30.75" (781mm)

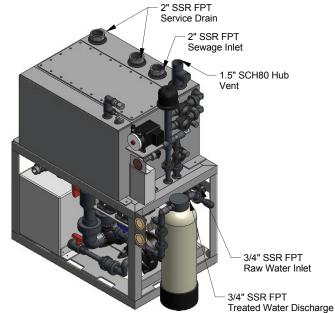
Height: 24" (610mm)


110-120VAC, 1Ø, 60hz 220-240VAC, 1Ø, 50/60hz 208-230VAC, 3Ø, 60hz 380-415VAC, 3Ø, 50hz 460-480VAC, 3Ø, 60hz

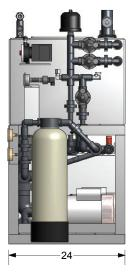


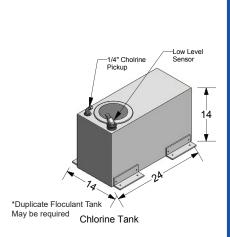
TW-HMX-6204 Standard Specifications











Rated Capacity: Hydraulic Load:

Hydraulic Load: 2000 Gallons per day Organic load: 7.3 Kg/day

Dry Weight: 900 Lbs. Max Operational Weight: 1650 Lbs.

Sewage Inlets: 2" SSR FPT (Stainless Steel Reinforced Female Pipe Thread)

Discharge: 3/4" SSR FPT

Vents: 2" SSR FPT / 1.5" SCH80 Hub

Raw Water Inlet: 3/4" SSR FPT

Construction Method: 1/4" A36 Steel and HDPE
Coating: Phenicon HS Epoxy
Maximum Test Pressure: 7 feet of Water (3psi) (207m

Maximum Test Pressure: 7 feet of Water (3psi) (207mbar)
Operating temperatures: 32°F-120°F (0°C-49°C)
Max Pitch/Roll Angle: 22.5° Maximum

*Also Availible in 1/4" 5086

Overall Dimensions: Length: 24" (610mm)

Width: 44.25" (1124mm)

Height: 48" (1219mm)






System Power

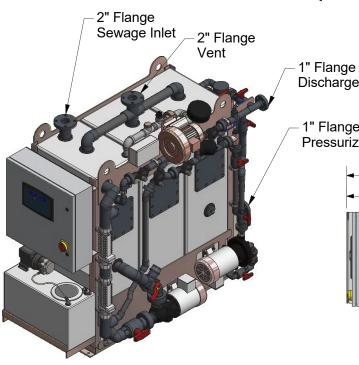
Input Power:

110-120VAC, 1Ø, 60hz 220-240VAC, 1Ø, 50/60hz 208-230VAC, 3Ø, 60hz 380-415VAC, 3Ø, 50hz 460-480VAC, 3Ø, 60hz

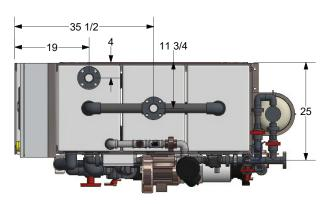
TW-HMX-6204LP Standard Specifications




TW-HMX-7005 **Standard Specifications**



1" Flange Pressurized Seawater Inelt





50 1/2 20 3/4 72

Rated Capacity: Hydraulic Load: Organic load:

5000 Gallons per day 13.5 Kg/day

Dry Weight: Max Operational Weight:

2" Flange 1" Flange 2" Flange 1" Flange

600 Lbs.

1500 Lbs.

Sewage Inlets: Discharge: Vents: Seawater Inlet:

¹/₄" 5083 Aluminum, HDPE

Maximum Test Pressure:

Construction Method:

2 Part Urethane 7 ft. Water Column (207mbar) **System Power**

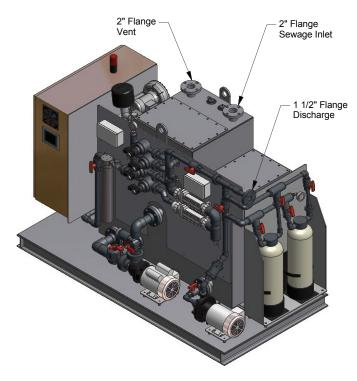
Input Power: Overall Dimensions: Length: 72" (1829mm) Width: 33.5" (851mm) Height: 62.25" (1581mm)

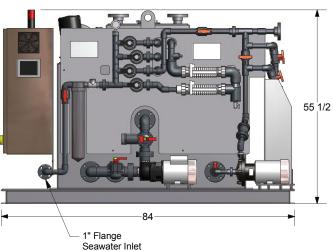
110-120VAC, 1Ø, 60hz 220-240VAC, 1Ø, 50/60hz 208-230VAC, 3Ø, 60hz 380-415VAC, 3Ø, 50hz 460-480VAC, 3Ø, 60hz



TW-HMX-7205 **Standard Specifications**







1/4" A36 Steel *Also Availible in 1/4" 5086 Aluminum Phenicon HS Flake Filled/Epoxy with 2 Part Urethane 5psi (207mbar) 32°F-120°F (0°C-49°C) 22.5° Maximum



Rated Capacity:

Hydraulic Load: 5000 Gallons per day Organic load: 18.1 Kg/day

Dry Weight: 2700 Lbs. Max Operational Weight: 3900 Lbs. Sewage Inlet: 2" Flange 1.5" Flange 2" Flange Discharge: Vent: Seawater Inlet: 1" Flange

Construction Method: Coating: Maximum Test Pressure:

Operating temperature: Max Pitch/Roll Angle:

Length: 84" (2134mm) Width: 42" (1067mm) Height: 55.5" (1410mm)

Overall Dimensions:

System Power Input Power:

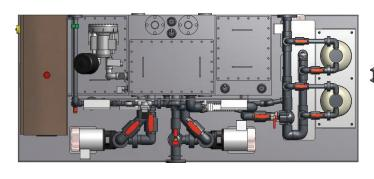
220-240VAC, 1Ø, 50/60hz 208-230VAC, 3Ø, 60hz 380-415VAC, 3Ø, 50hz 460-480VAC, 3Ø, 60hz

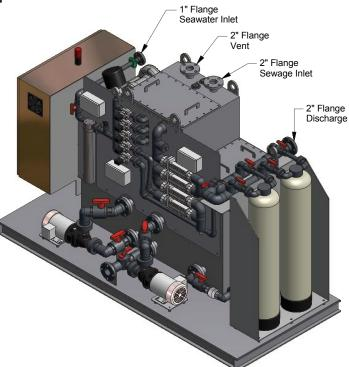


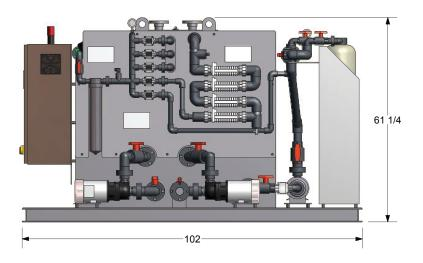
TOUCH SCREEN CONTROL



TW-HMX-8203 **Standard Specifications**









Rated Capacity: Hydraulic Load:

10,000 Gallons per day

Organic load: 36.3 Kg/day

Dry Weight: 3900 Lbs. Max Operational Weight: 11900 Lbs.

Sewage Inlet: Discharge: Vent: Seawater Inlet: 2" Flange 2" Flange 2" Flange 1" Flange

1/4" A36 Steel*Also Availible in 1/4" 5086 Aluminum Phenicon HS Flake Filled/Epoxy with 2 Part Uretr Construction Method:

Coating:
Maximum Test Pressure:

5psi (207mbar) 32°F-120°F (0°C-49°C) Operating temperature: Max Pitch/Roll Angle: 22.5° Maximum

Overall Dimensions:

Length: 102" (2591mm) Width: 44" (1118mm) Height: 61.25" (1556mm)

System Power

Input Power:

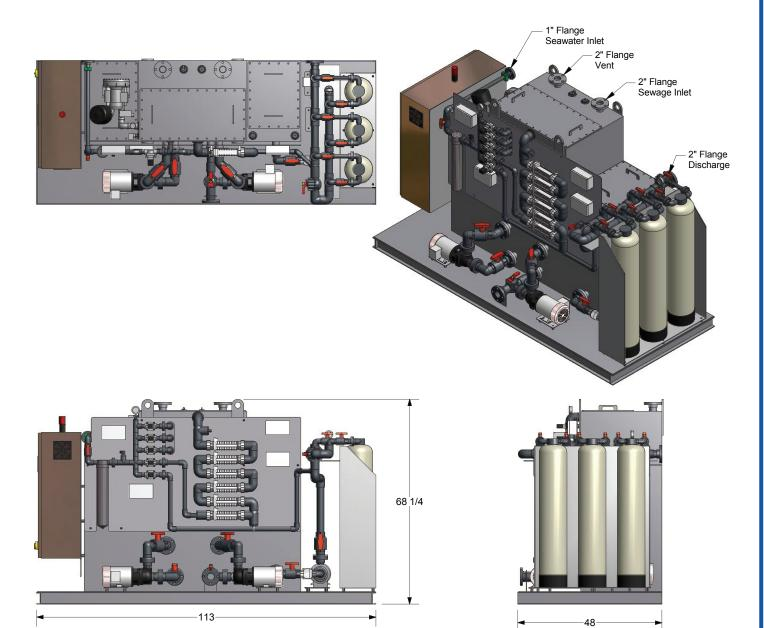
220-240VAC, 1Ø, 50/60hz 208-230VAC, 3Ø, 60hz 380-415VAC, 3Ø, 50hz 460-480VAC, 3Ø, 60hz







TW-HMX-8205 **Standard Specifications**



Rated Capacity:

15,000 Gallons per day 54.4 Kg/day Hydraulic Load:

Organic load:

Dry Weight: 4200 Lbs. Max Operational Weight: 14600 Lbs.

Sewage Inlet: Discharge: 2" Flange 2" Flange 2" Flange 1" Flange Seawater Inlet:

Construction Method: Coating: Maximum Test Pressure: 1/4" A36 Steel *Also Availible in 1/4" 5086 Aluminum Phenicon HS Flake Filled/Epoxy with 2 Part Uretha

5psi (207mbar) 32°F-120°F (0°C-49°C) 22.5° Maximum Operating temperature: Max Pitch/Roll Angle:

Overall Dimensions:

Length: 113" (2870mm) Width: 48" (1178mm) Height: 68.25" (1734mm)

System Power

Input Power:

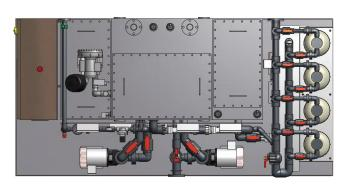
208-230VAC, 3Ø, 60hz 380-415VAC, 3Ø, 50hz 460-480VAC, 3Ø, 60hz

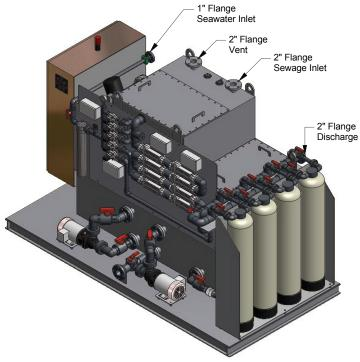


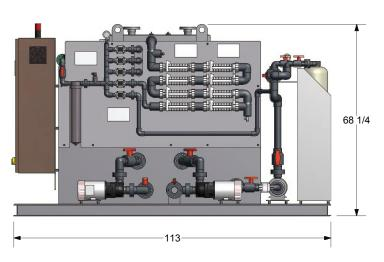




TW-HMX-9202 Standard Specifications







1/4" A36 Steel*Also Availible in 1/4" 5086 Aluminum Phenicon HS Flake Filled/Epoxy with 2 Part Urethane

5psi (207mbar) 32°F-120°F (0°C-49°C)

22.5° Maximum



Rated Capacity: Hydraulic Load:

Hydraulic Load: 20,000 Gallons per day

Organic load: 72.6 Kg/day

Dry Weight: 4700 Lbs. Max Operational Weight: 15000 Lbs.

Sewage Inlet: 2" Flange
Discharge: 2" Flange
Vent: 2" Flange
Seawater Inlet: 1" Flange

Construction Method: Coating:

Maximum Test Pressure:

Operating temperature:
Max Pitch/Roll Angle:

Overall Dimensions:

Length: 113" (2870mm) Width: 56" (1422mm) Height: 68.25" (1734mm)

System Power

Input Power:

208-230VAC, 3Ø, 60hz 380-415VAC, 3Ø, 50hz 460-480VAC, 3Ø, 60hz







BUILT FOR YOUR NEEDS

Specialized Sewage Treatment Plants

Headhunter's Tidal Wave HMX Sewage treatment systems are customized for the unique requirements of various applications. Offshore installations often dictate that equipment is prepared for IEC or NEC hazardous environments. Installation aboard a series of high speed military vessels required that a modular approach to construction and operation be developed. Some examples of our solutions are shown on the pictures below.



Built for Zone 2 hazardous environment CE approved Skid mounted Sewage Treatment Plant package for offshore platform



Class 1 Div 1 Skid mounted Sewage Treatment Plant Package for Hazardous Area Environment



From modular on site assembly due to space requirements on rigs to staged and redundant sewage treatment plants for specialized military applications



Headhunter's rugged custom treatment system control panels makes system integration simple and reliable.



Modular 300 gallons per day bilge shaped system



Skid mounted for Millitary Vessel TW-HMX Tidal Wave Sewage Treatment Plant



Skid mounted 300 gallon per day system with integrated duplex discharge pump system, and control panel

Turn Ideas Into Reality

Whether it's a space-saving modular unit designed for the bilge of a large megayacht, or a skid-mounted turn key package complete with lift stations, and dual language control panels for a foreign navy, the Headhunter team is ready to take on the challenge.



Custom Design

Headhunter's team of engineers, fabricators, and wastewater specialists work together to take an idea from rough sketch to a 3D CAD model. This unique pool of talent, technology, and creativity allow Headhunter to provide not only superior customer service, but also innovative sewage treatment system solutions in a broad variety of configurations and materials.



Quality In-house Fabrication & Coating

Many competitors subcontract their fabrication to outside companies. As a result, control over quality and delivery is compromised. At Headhunter, our own in house, highly skilled fabrication team bring to life custom built systems in aluminum, steel, and stainless while maintaining a commitment to our customers for quality and timely delivery.





In order to maintain the highest level of quality and timely delivery, all Tidal Wave Treatment Plants are fabricated inhouse by Headhunter's own motivated team of certified welders, painters, pipe fitters, and electricians.



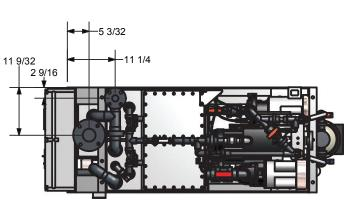


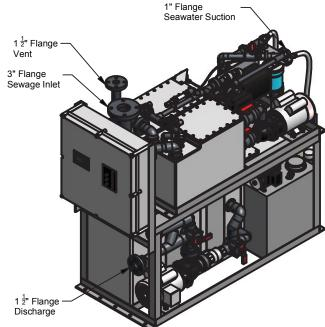
Headhunter application engineers are available to travel all over the world to assist customers before, during, and after system installation.



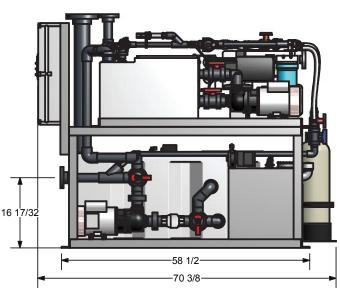


TW-HMX-6001LP with Holding Tank Standard Specifications





All Units In Inches



55 53 44 3/8 -12 9/16 -

Rated Capacity: 600 Gallons per day (2.25 m³) Hydraulic Load: 2.2 Kg/day

Organic load:

Dry Weight: 300 Lbs. (136 Kg) Max Operational Weight: 1150 Lbs. (522 Kg)

Sewage Inlet: 3" Flange 150 psi ANSI B16.5
Discharge: 11/2" Flange 150 psi ANSI B16.5
Vent: 11/2" Flange 150 psi ANSI B16.5
Seawater suction: 1" Flange 150 psi ANSI B16.5

Construction Method: 1/4" 5083 Aluminum and HDPE

Piping (CPVC)
Coating:

Maximum Test Pressure:
Operating tressure:

ASTM F 439
2 part Urethane
5psi (207mbar)
Operating tressure:
2005 12005 (2005)

Operating temperature: 32°F-120°F (0°C-49°C)
Max Pitch/Roll Angle: 22.5° Maximum

System Power

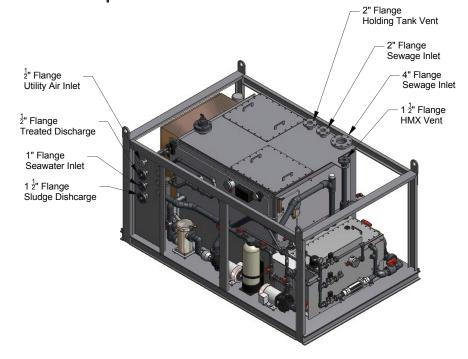
Overall Dimensions: Length: 70.375" (1788mm) Width: 26" (663mm) Height: 55" (1400mm)


Input Power: 110-120VAC, 1Ø, 60hz 220-240VAC, 1Ø, 50/60hz 208-230VAC, 3Ø, 60hz 380-415VAC, 3Ø, 50hz 460-480VAC, 3Ø, 60hz

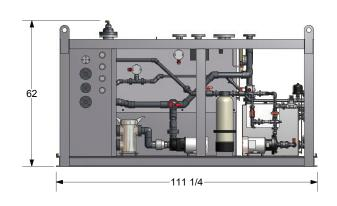


TW-HMX-6204LP with Holding Tank Standard Specifications









Rated Capacity: Hydraulic Load:

2000 Gallons per day 7.3 Kg/day

Orgainic load:

Dry Weight: 4400 Lbs. Max Operational Weight: 7100 Lbs.

Sewage Inlets: 4" Flange 2" Flange

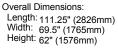
Discharge: 1 1/2" Flange Vents: 2" Flange 1 1/2"Flange

Seawater Inlet: Utility Air Inlet: 1" Flange 1/2" Flange

1/4" A36 Steel and HDPE *Also Availible in 1/4" 5086 Aluminum
Phenicon HS Epoxy
7 feet of Water (3psi) (207mbar)
32°F-120°F (0°C-49°C)
Length: 111.25 Construction Method: Coating: Maximum Test Presure:

Operating tempratures: Max Pitch/Roll Angle: 22.5° Maximum **System Power**

208-230VAC, 3Ø, 60hz 380-415VAC, 3Ø, 50hz 460-480VAC, 3Ø, 60hz Input Power:





USCG CERTIFIED TYPE II SYSTEMS



- Low maintenance
- •Small Footprint
- •Odor Free
- USCG certified
- •Includes effluent discharge pump for overboard discharge of treated waste
- •Easy/automatic operation
- •Tough corrosion resistant materials
- •Lightweight units
- •NRTL Listed construction available for Hazardous Area installation

TIDALWAVE HMX® are U.S. Coast Guard certified Type II Marine Sanitation Devices (MSDs) in accordance with 33CFR Part 159. These systems are approved for installation on US Flagged vessels over 65 feet long and EU vessels over 65 feet long that are constructed in accordance with the Recreational Craft Directive where the latest directive ISO 8099 2:2020 Small Craft Waste systems describes the application of USCG Certified MSDs. Standard models are available to treat up to 50,000 US Gallons per day (189 cubic meters per day). These systems provide automated state of the art processing of onboard sewage. Designed for quick starts and stops with the push of a button, the TIDALWAVE HMX® system uses chemical oxidation, hydro-maceration and patented crossflow separation techniques to thoroughly destroy influent biomass. The optional AutoClor® Electrolytic chlorine generator system generates sodium hypochlorite on location from seawater or brine, thus eliminating consumables during operation. The four-stage treatment system provides trouble free treatment of black and gray water with a sterile effluent for disposal. These systems are provided in marine grade aluminum or steel construction with a high solids loaded epoxy coating for superior corrosion protection.

HMX-300 Series

Our smallest footprint system is designed for 7-14 of people with hydraulic loads up to 300 gallons per day.

This system is perfect for vessels from 50ft to 120ft (15m to 36m) range. The unit size and remote mounted control panel make is an easy install for new builds or refits.

HMX-500 Series

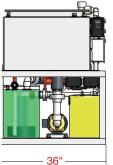
Designed for up to 48 people and hydraulic loads up to 2,000 gallons per day these systems are offered in two versions. The 500 Series frame mounted version offers a reduced footprint for installations where engine room floor space is at a premium. With the chlorine solution tank, the circulating pump and the effluent sump stacked underneath the first processing chambers, a compact and serviceable system can easily be installed. The control panel is included and mounted separately. Înput voltage is typically single phase 115 volt or

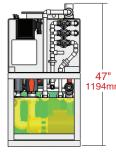


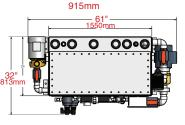
With the same performance

characteristics as the stacked HMX, these low profile models are designed to slip in to tight 813mn spaces with the optional AutoClor® Electrolytic chlorine generator system mounted onboard the tank. Remote mounted accessories include the system control panel and chlorine solution tank.

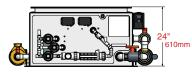














220 volt, 50/60 Hz.



HMX-500 Low Profile Series

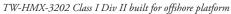
HMX TREATMENT SYSTEMS

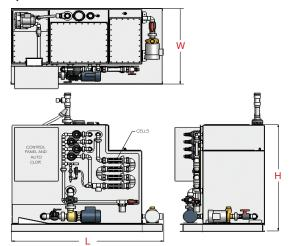
HMX-2000 THOUGH 5000 SERIES

With capacities up to 50,000 gallons per day these are the biggest marine sewage treatment systems you'll find anywhere. The patented cross flow filtration technique, treats large hydraulic loads in a small

space. All Tidal Wave HMX systems can be programmed once installed to meet changing performance criteria, and varying hydraulic or organic loading. These are the perfect systems for commercial applications where space is at a premium, and performance under all situations is expected. Type test approved to USCG and IMO performance standards these systems can easily be configured to exceed the most stringent new codes.







| MODEL | DIMENSION | SHIP | OP. WEIGHT | POWER | HYDRAULIC LOAD | BOD LOAD |
|-------------|---------------|----------|-------------|-------|-----------------|---------------|
| | (L-W-H) | WEIGHT | | (kVA) | Gal (m^3) / day | kg (lbs) /day |
| TW-HMX-2*02 | 60"x 38"x 45" | 500 lbs. | 1,600 lbs. | 5.28 | 3,000 (11.4) | 6.8 (15) |
| TW-HMX-2*03 | 60"x 38"x 45" | 500 lbs. | 1,600 lbs. | 6.20 | 3,600 (13.6) | 8.2 (18) |
| TW-HMX-2*04 | 60"x 38"x 45" | 500 lbs. | 1,600 lbs. | 6.20 | 4,200 (15.9) | 9.5 (21) |
| TW-HMX-2*05 | 60"x 38"x 45" | 500 lbs. | 1,600 lbs. | 6.20 | 5,000 (18.9) | 11 (24) |
| TW-HMX-3*02 | 74"x 42"x 58" | 635 lbs. | 6,250 lbs. | 7.35 | 8,000 (30.3) | 18 (40) |
| TW-HMX-3*03 | 74"x 42"x 58" | 635 lbs. | 6,250 lbs. | 7.35 | 10,000 (37.9) | 23 (50) |
| TW-HMX-3*04 | 74"x 42"x 58" | 635 lbs. | 6,250 lbs. | 7.35 | 12,000 (45.4) | 27 (60) |
| TW-HMX-4*02 | 74"x 43"x 68" | 725 lbs. | 9,575 lbs. | 8.50 | 15,000 (56.8) | 34.0 (75) |
| TW-HMX-4*03 | 74"x 43"x 68" | 725 lbs. | 9,575 lbs. | 8.50 | 20,000 (75.7) | 45.3 (100) |
| TW-HMX-4*04 | 74"x 43"x 68" | 725 lbs. | 9,575 lbs. | 15.40 | 25,000 (94.6) | 56.6 (125) |
| TW-HMX-4*05 | 74"x 43"x 68" | 725 lbs. | 9,575 lbs. | 15.40 | 30,000 (113.6) | 68.0 (150) |
| TW-HMX-5*02 | 80"x 48"x 68" | 850 lbs. | 11,350 lbs. | 15.40 | 35,000 (132.50) | 79.3 (175) |
| TW-HMX-5*03 | 80"x 48"x 68" | 850 lbs. | 11,350 lbs. | 15.40 | 40,000 (151.40) | 90.7 (200) |
| TW-HMX-5*04 | 80"x 48"x 68" | 850 lbs. | 11,350 lbs. | 18.85 | 45,000 (170.34) | 102.0 (225) |
| TW-HMX-5*05 | 80"x 48"x 68" | 850 lbs. | 11,350 lbs. | 21.00 | 50,000 (189.27) | 113.3 (250) |

^{*} Substitute, 1- Aluminum or a 2-Steel, for type of construction

HMX CONTROL PANELS

Each HMX control panel includes industrial grade switches, contactors, and motor controllers providing complete overload protection and visual system status during operation. Level indication in the primary macerating chamber, and the dechlorination chamber is visually displayed. Equipment status and alarms are displayed via indicator lights, internal LCD display or on-screen icons. A frequent option is the addition of monitors for the ship's on-board waste tank and control of associated sewage transfer pumps to automate the entire collection and treatment process. An upgraded industrial PLC with touch-screen user interface offers automated integration of the AUTO CLOR alarms, and enables prioritizing of several collection tanks onboard so that the treatment capabilities of your Tidal Wave HMX are thoroughly optimized.





PLC TouchScreen Monitoring & Control

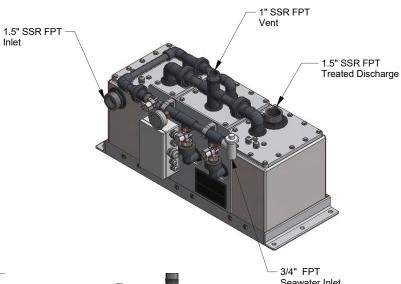





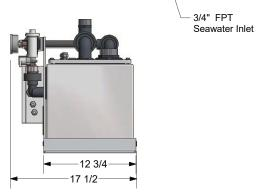
TW-HMX-3203 built for Galapagos cruise ship

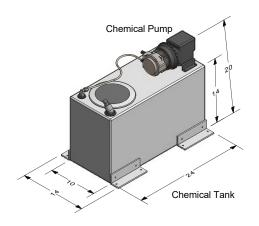
TW-HMX-301LP **Standard Specifications**

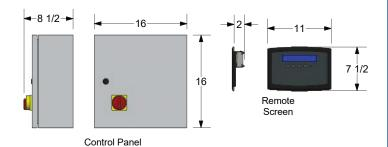












300 Gallons per day 1.01 Kg/day

Overall Dimensions: Length: 35" (889mm) Width: 17.5" (445mm) Height: 18.5" (470mm)

Rated Capacity: Hydraulic Load: Organic load:

Dry Weight: Max Operational Weight: 60 Lbs. 200 Lbs.

Sewage Inlet: 1.5" SSR FPT (Stainless Steel Reinforced

Female Pipe Thread) Discharge: 1.5" SSR FPT 1" SSR FPT 3/4" FPT Vent: Seawater Inlet:

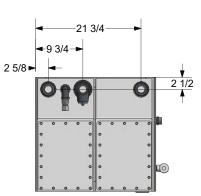
Construction Method:

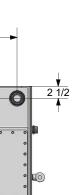
Coating: Maximum Test Pressure: Operating temperature: Max Pitch/Roll Angle: 1/4" 5083 Aluminum and HDPE

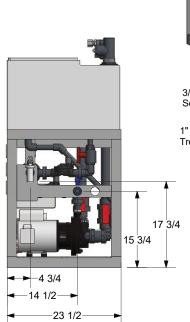
2 Part Urethane 5psi (207mbar) 32°F-120°F (0°C-49°C) 22.5° Maximum

System Power: Input Power: 110-120VAC, 1Ø, 60hz 220-240VAC, 1Ø, 50/60hz



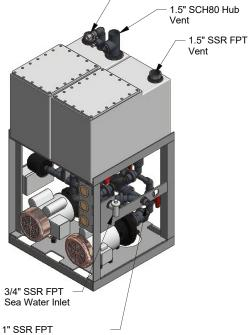






TW-HMX-501

Standard Specifications

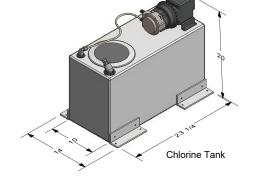


1.5" SSR FPT Sewage Inlet

Treated Water Discharge

25

Control Panel



Rated Capacity:

Hydraulic Load: Up to 600 gallons per day

Orgainic load: Up to 2.2 Kg/day

Dry Weight: 200 Lbs. Max Operational Weight: 425 Lbs.

24 3/4 27 1/2

Sewage Inlets: 1.5" SSR FPT (Stainless Steel Reinforced

Female Pipe Thread)

Discharge:

1.5" SSR FPT / 1.5" SCH80 Hub Vents:

3/4" SSR FPT Seawater Inlet:

Construction Method: Coating: Maximum Test Presure: Urethane

7 feet of Water (3psi) (207mbar) 32°F-120°F (0°C-49°C) Operating tempratures: Max Pitch/Roll Angle:

22.5° Maximum

System Power:

Input Power: 230VAC, 1Ø, 50/60hz, 30 amps

Recommended Breaker: 35A

230VAC, 3Ø, 60hz, 20 amps Input Power: Recommended Breaker: 25A

Input Power: 380VAC, 3Ø, 50hz, 15 amps Recommended Breaker: 20A

Input Power: 480VAC, 3Ø, 60hz, 12 amps Recommended Breaker: 15A

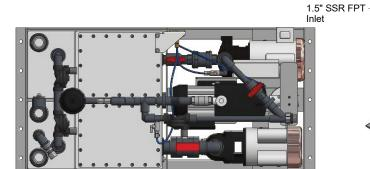
1/4" 5083 Aluminum and HDPE

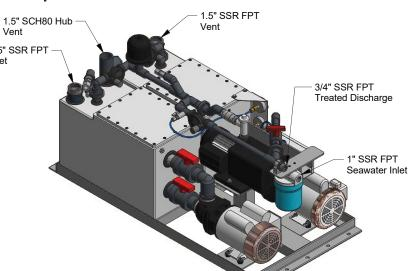
47 1/2

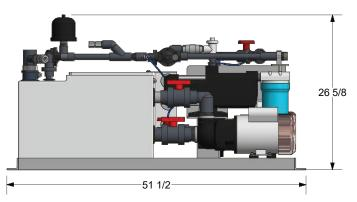


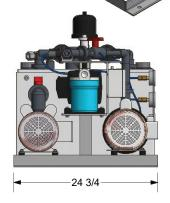


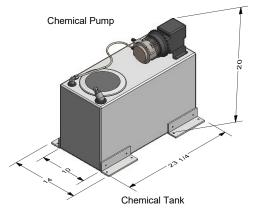
TW-HMX-501LP **Standard Specifications**











24 1/2 **◄**8 1/2► Control Panel System Power:

220-240VAC, 1Ø, 50/60hz 208-230VAC, 3Ø, 60hz 380-415VAC, 3Ø, 50hz 460-480VAC, 3Ø, 60hz

Input Power: 110-120VAC, 1Ø, 60hz

Rated Capacity: Hydraulic Load: 600 Gallons per day Organic load: 2.2 Kg/day

Overall Dimensions: Length: 51.5" (1308mm) Width: 24.75" (629mm) Height: 26.625 (676mm)

Dry Weight: 200 Lbs. Max Operational Weight: 450 Lbs.

Sewage Inlet: 1.5" SSR FPT (Stainless Steel Reinforced

Female Pipe Thread) 3/4" SSR FPT

Discharge: 1.5" SSR FPT 1.5" SCH80 Hub Vents:

1" SSR FPT Seawater Inlet:

Construction Method: Coating: 1/4" 5083 Aluminum and HDPE 2 Part Urethane 5psi (207mbar) 32°F-120°F (0°C-49°C) Maximum Test Pressure: Operating temperature: Max Pitch/Roll Angle: 22.5° Maximum



TYPE II MSD BIOLOGICAL TREATMENT SYSTEMS

USCG CERTIFIED TYPE II MARINE SANITATION DEVICE





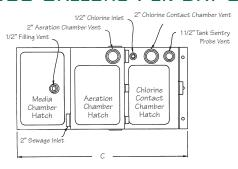
Tidal Wave aerobic biological sewage treatment systems are U.S. Coast Guard certified Type II Marine Sanitation Devices (MSD) in accordance with 33CFR Part 159. These systems are recommended for US Flagged vessels over 65 feet long. Standard models are available to treat 50 to 10,000 US gallons per day (0.2 to 38 cubic meters per day). These systems have no moving parts in the treatment chambers that contact sewage. biological process is simple, reliable, and efficient. The makes good environmental sense by working with nature to accelerate the normal biological process. With the addition of oxygen, natural occurring bacteria digest solids and a mild disinfectant is added to kill harmful pathogens. The aerobic process ensures reliable odor free operation. All Tidal Wave systems are available constructed with either 3/16 inch A36 steel or 1/4 inch marine grade aluminum, coated with high solids filled epoxy for superior corrosion protection. Custom designs are available to conform to your specific space configuration. Each treatment system includes a blower, a chemical injection pump, and a polyethylene chlorine solution storage tank. Options include electrical a control panel, tablet feeder, treated effluent discharge pump, or sewage transfer pump. See the following pages for application guidance.

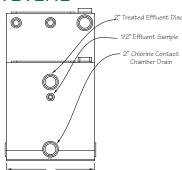


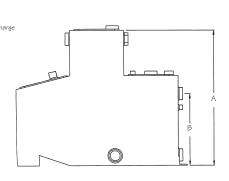
- •Reliable biological treatment process
- •Odor-free
- •Easy to operate
- •Compact size
- •No moving parts contact sewage
- •Virtually maintenance-free

- •No harsh chemicals
- •Custom models available
- •Standard sizes 50-10,000 gallons per day
- •Tough, corrosion resistant coating
- •Optional high-gloss urethane finish

50-300 GALLONS PER DAY SYSTEMS







| | TI . | _ | | ensions i | Dry | Operating | | |
|-----------------|---|--------------------------|-----------------|------------------|-----------------|---------------|--------------------|--------------------|
| Model Number | Flow rate Gal per day (Ltr per day) | Persons per 24 hrs | Total Height | Disch. Height | Total Length | Tank Width | Weight lbs (kg) | Weight lbs (kg) |
| | (Ett per day) | 211115 | A | В | С | D | Е | F |
| TW-50B | 50(189) | 10 | 30(762) | 16(406) | 38(965) | 18(457) | 180(82) | 580(263) |
| TW-50LP | 50(189) | 10 | 21(533) | 12(305) | 48 1219) | 28(711) | 125(57) | 700(318) |
| TW-200B | 200(757) | 40 | 36(915) | 22(559) | 45(1143) | 31(787) | 350(158) | 1258(571) |
| TW-300B | 300(1135) | 60 | 42(1067) | 30(762) | 45(1143) | 31(787) | 415(188) | 1915(868) |

Larger low profile systems available, contact Headhunter for your particular application.



TIDALWAVE MARINE SANITATION DEVICE

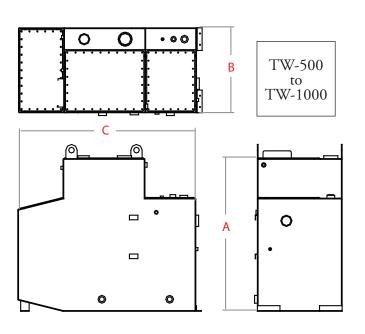




The Tidal Wave combines proven technology with modern manufacturing techniques to yield a lightweight, reliable, and simple treatment system solution for the rigors of today's commercial offshore environment.

SPECIFICATIONS

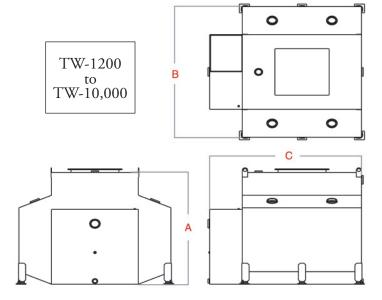
•5083 marine grade aluminum •A-36 U.S. Steel •SSPC 5 blast profile 1.5-2.0 mils •High solids flake filled VOC-compliant epoxy•Data-Couple used for aluminum to steel bonding •Auto-Cad Design supplied






Tidal Wave Treatment Systems can be customized with a variety of options. The TW-5000 model shown is a one-piece unit. It's assembled for easy handling featuring a tablet feeder, explosion proof blower and attached disinfection chamber. One crane lift and this system is installed. Other options include duplex discharge pumps automatically controlled and alternated by the custom electrical control panel.

| M odel | Flow rate | Persons | Dimensi | ons in inc | hes (mm) | Dry | Operating | |
|---------|---------------|---------|----------|------------|-----------|-----------|---------------|--|
| Number | Gal per day | per | Height | Width | L ength | Weight | Weight | |
| | (Ltr per day) | 24 hrs | Α | В | С | lbs (kg) | lbs (k̄g) | |
| TW-500 | 500(1892) | 100 | 54(1372) | 23(584) | 70(1778) | 446(201) | 3267(1470) | |
| TW-800 | 800(3028) | 160 | 60(1524) | 30(762) | 72(1829) | 563(253) | 3863(1738) | |
| TW-1000 | 1000(3785) | 200 | 72(1829) | 60(1524) | 46(1169) | 623(280) | 4868(2191) | |
| TW-1200 | 1200(4542) | 240 | 72(1829) | 60(1524) | 52(1321) | 695(318) | 5789(2605) | |
| TW-1600 | 1600(6056) | 320 | 72(1829) | 60(1524) | 64(1626) | 840(378) | 7632(3434) | |
| TW-2000 | 2000(7570) | 400 | 72(1829) | 76(1930) | 72(1829) | 1015(457) | 10292(4631) | |
| TW-2400 | 2400(9084) | 480 | 72(1829) | 80(2032) | 76(1930) | 1103(496) | 11695(5263) | |
| TW-3000 | 3000(11355) | 600 | 72(1829) | 84(2134) | 86(2184) | 1503(676) | 14013(6306) | |
| TW-3400 | 3400(12869) | 680 | 72(1829) | 84(2134) | 96(2438) | 1540(693) | 16082(7237) | |
| TW-3800 | 3800(14383) | 760 | 72(1829) | 84(2134) | 108(2743) | 1590(715) | 17738(7982) | |
| TW-4200 | 4200(15897) | 840 | 72(1829) | 84(2134) | 118(2997) | 1800(810) | 19807(8913) | |
| TW-4600 | 4600(17411) | 920 | 72(1829) | 84(2134) | 128(3251) | 1900(855) | 21876(9844) | |
| TW-5000 | 5000(18925) | 1000 | 72(1829) | 84(2134) | 136(3454) | 2015(907) | 23531(105889) | |



TREATMENT SYSTEM CONTROL PANELS

TIDAL WAVE CONTROL PANELS

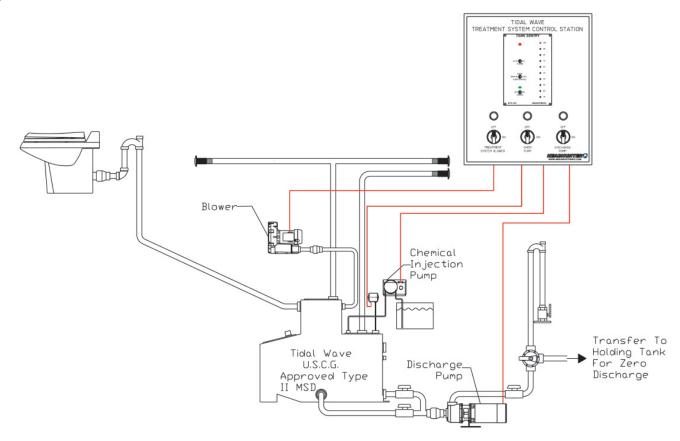


Tidal Wave electrical control panels are designed to simplify the installation of our treatment system's electrical components and other accessories that may be required. All Tidal Wave electrical control panels are built with the latest, industrial grade GE switches, contactors and motor controllers. These motor controllers are listed under UL 508 as manual motor starters and comply with IEC international standards, for worldwide application. GE motor controllers provide Class 10 thermal overload protection, easy current adjustment, and a start, stop, rocker switch with trip indication. All panels provide circuit protection and motor control for the blower, and chemical injection pump used on every treatment system. In addition, the panels shown below provide automated sewage transfer and discharge functions as required by the installed location of the treatment system.



TWCP-BWL TIDAL WAVE CONTROL PANEL

Complete circuit management for the MSD blower, MSD chemical injection pump, and effluent discharge pump. This electrical panel is used when the toilets flush directly into the Tidal Wave MSD. Includes a complete Tank Sentry WTS-1500B for monitoring the final chamber, the disinfection chamber, of the MSD and automatically activating a discharge pump.

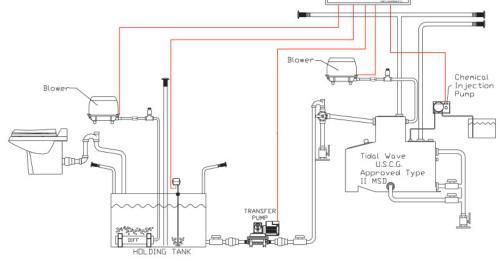


TREATMENT SYSTEM CONTROL PANELS

TWCP-AWL TIDAL WAVE CONTROL PANEL

Complete circuit management provided for the holding tank blower, sewage transfer pump, MSD blower, and MSD chemical injection pump. This electrical panel is used when the toilets flush directly into an aerated holding tank, and the sewage is transferred to the Tidal Wave MSD, which is installed above the waterline. Includes a complete Tank Sentry WTS-1500B for monitoring holding tank level, interfaced with a timing relay to automate sewage transfer into the MSD.





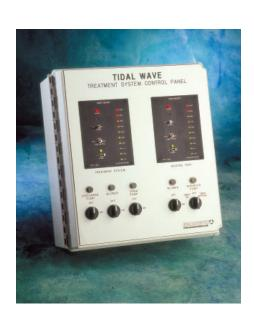
--

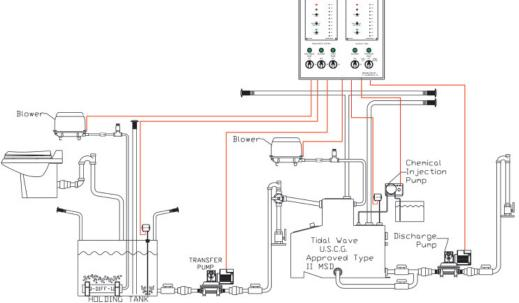
:

0- **0**- **0**- **0**

TWCP-BBWL TIDAL WAVE CONTROL PANEL

Complete circuit management for a holding tank blower, sewage transfer pump, MSD blower, MSD chemical injection pump, and effluent discharge pump. This panel is used on installations where the toilet flush into an aerated holding tank, and the sewage is transferred into a Tidal Wave MSD that is installed below the waterline. Includes a complete Tank Sentry WTS-1500B for monitoring holding tank level, interfaced with a timing relay to automate sewage transfer into the MSD. Includes a complete Tank Sentry WTS-1500B for monitoring the final chamber, the disinfection chamber, of the MSD and automatically activating a discharge pump.





WASTE WATER ACCESSORIES



marine hypochlorinator

- Self cleaning
- Safe to operate
- Low maintenance
- No extra chemicals or metering pumps required.
- Coated Titanium electrodes ensure maximum productivity

The AUTO CLOR is a rugged electrolytic chlorine generator system, specifically engineered for marine and offshore applications. Pulsed water flow yields controlled concentrations of chlorine-equivalent sodium hypochlorite produced through the decomposition of salt water in the electrolytic cell. The AUTO CLOR is primarily used to generate disinfectant for MSDs, and STPs. The proprietary design of the AUTO CLOR III and IV features microprocessor controlled operation of the key components with polarity reversing power supply in a compact package.

Auto Clor III

Dry weight: 22 lbs. Operation Weight: 26 Lbs.

Input Power: 1 Amp @ 120VAC 50/60hz

0.5Amp @ 208-240VAC 50/60hz 0.5 lbs. per day maximum

Chlorine Production:

Minimum Salinity: 50 F (10 C) Minimum Temperature:

Auto Clor IV

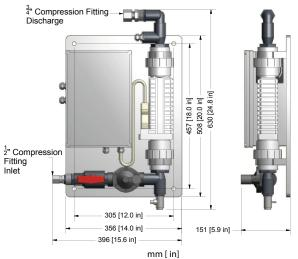
Dry weight: 24 lbs. Operation Weight: 28 Lbs.

Input Power: 3 Amp @ 120VAC 50/60hz

1.5Amp @ 208-240VAC 50/60hz

Chlorine Production: 3 lbs. per day maximum

Minimum Salinity: 50 F (10 C) Minimum Temperature:



OZONE GENERATOR

Our ozone generators create powerful and reactive oxidizers on-site, neutralizing odors and killing bacteria and mold. The ozone oxidizes organics and suspended solids, causing easier solids separation, and clearer effluent.

The OZ-1 and OZ-2 help to efficiently manage shipboard wastewater systems by diffusing the O3 in liquid and releasing the residual through the tank's vent system. The Ozone does two things when diffused in shipboard wastewater systems. It causes solids to separate from the liquid and reduces foul odors that may be generated in these tanks. When ozone is used in conjunction with chlorine in the chlorine contact chamber of the sewage treatment system, it helps oxidize the Total Suspended Solids (TSS) portion of the waste effluent, which results precipitation (separation of those solids from the water) and a reduction of combined chlorines. The result is a clearer effluent. The ozone that is released at the surface in the contact chamber is passed through the vent system connected to the treatment system helping to eliminate any unpleasant odor that could develop in the vent piping due to the moist warm conditions that exist in these pipes.



OZ-1 Provides an air Flow of 8 ft /hr with a Max Production of 8 Grams O3 daily. 15-1/2" (394mm) L x 9-1/8" (232mm)W x 3-5/8" (92mm) H



OZ-1(115)115 VOLT, 60HZ Ozone Generator Kit OZ-1(230)230 VOLT, 60HZ Ozone Generator Kit OZ-1(230/50) 230 VOLT, 50HZ Ozone Generator Kit **OZ-1DIFF** Diffuser Stone for In-tank Installation



OZ-2 Provides an air flow of 20 ft /hr with a Max Production of 24 Grams O3 daily. 20-1/16" (511mm) L x 8-1/2" (216mm)W x 9-1/4" (235mm) H



OZ-2(115)115 VOLT, 60HZ Ozone Generator Kit

OZ-2 Universal Voltage range 210 to 280 VAC @ 50/60 Hz Ozone Generator Kit

Diffuser Stone for In-tank Installation OZ-2DIFF

WASTE WATER ACCESSORIES



marine hypochlorinator

- Self cleaning
- Safe to operate
- Low maintenance
- No extra chemicals or metering pumps required.
- Coated Titanium electrodes ensure maximum productivity

The AUTO CLOR is a rugged electrolytic chlorine generator system, specifically engineered for marine and offshore applications. Pulsed water flow yields controlled concentrations of chlorine-equivalent sodium hypochlorite produced through the decomposition of salt water in the electrolytic cell. The AUTO CLOR is primarily used to generate disinfectant for MSDs, and STPs. The proprietary design of the AUTO CLOR III and IV features microprocessor controlled operation of the key components with polarity reversing power supply in a compact package.

Auto Clor III

22 lbs. Dry weight: Operation Weight: 26 Lbs.

Input Power: 1 Amp @ 120VAC 50/60hz

0.5Amp @ 208-240VAC 50/60hz

Chlorine Production: 0.5 lbs. per day maximum

Minimum Salinity:

50 F (10 C) Minimum Temperature:

Auto Clor IV

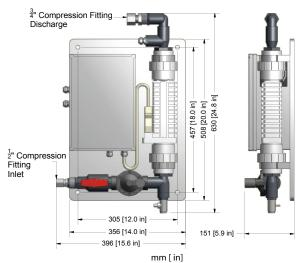
24 lbs. Dry weight: Operation Weight: 28 Lbs.

3 Amp @ 120VAC 50/60hz Input Power:

1.5Amp @ 208-240VAC 50/60hz

Chlorine Production: 3 lbs. per day maximum

Minimum Salinity: 50 F (10 C) Minimum Temperature:



OZONE GENERATOR

Our ozone generators create powerful and reactive oxidizers on-site, neutralizing odors and killing bacteria and mold. The ozone oxidizes organics and suspended solids, causing easier solids separation, and clearer effluent.

The OZ-1 and OZ-2 help to efficiently manage shipboard wastewater systems by diffusing the O3 in liquid and releasing the residual through the tank's vent system. The Ozone does two things when diffused in shipboard wastewater systems. It causes solids to separate from the liquid and reduces foul odors that may be generated in these tanks. When ozone is used in conjunction with chlorine in the chlorine contact chamber of the sewage treatment system, it helps oxidize the Total Suspended Solids (TSS) portion of the waste effluent, which results precipitation (separation of those solids from the water) and a reduction of combined chlorines. The result is a clearer effluent. The ozone that is released at the surface in the contact chamber is passed through the vent system connected to the treatment system helping to eliminate any unpleasant odor that could develop in the vent piping due to the moist warm conditions that exist in these pipes.



OZ-1 Provides an air Flow of 8 ft /hr with a Max Production of 8 Grams O3 daily. 15-1/2" (394mm) L x 9-1/8" (232mm)W x 3-5/8" (92mm) H



115 VOLT, 60HZ Ozone Generator Kit OZ-1(115)230 VOLT, 60HZ Ozone Generator Kit OZ-1(230)OZ-1(230/50)230 VOLT, 50HZ Ozone Generator Kit Diffuser Stone for In-tank Installation OZ-1DIFF



OZ-2 Provides an air flow of 20 ft /hr with a Max Production of 24 Grams O3 daily. 20-1/16" (511mm) L x 8-1/2" (216mm)W x 9-1/4" (235mm) H



115 VOLT, 60HZ Ozone Generator Kit Universal Voltage range 210 to 280 VAC @ 50/60 Hz Ozone Generator Kit Diffuser Stone for In-tank Installation



WASTE WATER ACCESSORIES



THREE WAY VALVE

This heavy duty valve is constructed of schedule 80 CPVC. It accepts 1-1/2" or 2" PVC pipe, or 1-7/8", and 1-1/2" hose (fittings included). Valve is full flow with no restrictive bends or constrictions. Handle may be locked or removed to meet U.S Coast Guard requirements for securing the system. Includes removable mounting feet shown. 6-1/2" (165mm) L x 7-1/8" (181mm)W x 6-1/2" (165mm) H

TW-1515 Headhunter Universal Three Way Valve w/Mounting Hardware



SWING CHECK VALVES

Headhunter clear PVC swing check valves are handy installation accessories for piping systems. They are perfect for improving efficiency in sewage diaphragm pumps and preventing back flow. The transparency of the material also helps in troubleshooting and visual inspection. Installation is a breeze with standard PVC cleaner and glue.

| SCV-1000C | 1" Clear Swing Check Valve |
|-----------|--------------------------------|
| SCV-1250C | 1-1/4" Clear Swing Check Valve |
| SCV-1500C | 1-1/2" Clear Swing Check Valve |
| SCV-2000C | 2" Clear Swing Check Valve |



POLYETHYLENE TANKS

Headhunter has over one hundred polyethylene holding tanks, water tanks, and chemical storage tanks from 3 to 175 gallons available for rapid delivery. All fittings are installed per your specifications. We also carry a large selection of non-rectangular tanks. Sizes up to 12,000 gallons available by special order.

Call Headhunter to request our polyethylene tank catalog or visit our website for an quick and easy download.



2" BASKET STRAINER

Headhunter offers a 2in basket strainer to prevent inorganic trash from entering the treatment system. The clear body and easy to use top makes trash removal quick and efficient.

- CLEAR EASTAR (PETG) CONSTRUCTION
- 2" SOCKET AND FPT HUBS PROVIDED
- PVC CONECTIONS AND HUBS
- STAINLESS STEEL BASKET WITH 3/8" PERFORATIONS

TW-HMX-BS 2" Clear Basket Strainer 13-1/2" (343mm)D (Largest Diameter) x 15-1/2" (394mm) H

TW-HMX-BS-MINI Contact us for more info on smaller basket strainer



THE GREASE GROUPER

the ultimate grease extractor

The galley of today's luxury and commercial vessel creates just as much kitchen waste as a busy restaurant. The overboard discharge of food and grease is regulated and described by the IMO in Annex V of Marpol, and by the USCG in 33 CFR 151 regulations. The discharge of food and grease into a ships tank may clog the ship's piping and the accumulated material in a ship's tank will cause significant odor problems. The Grease Grouper eliminates this headache by recovering all food scraps and nearly 100% of the grease, oils, and fats from the galley wastewater. It prevents costly drain clogging, and protects on board sewage treatment systems and holding tanks. The Grease Grouper ensures compliance by trapping food wastes & grease before discharge; it also keeps food wastes out of your tanks for effective odor control. Compact and easy to install. The Grease Grouper is the perfect solution. It's operation is programmable and available in 115 VAC, 230 VAC/50 Hz, and 230VAC/60 Hz.

- •Rugged 304 SS construction
- •Reliable programmable operation
- •Reduces onboard maintenance of grey water collection systems

| Model | GPM (Ips) | Inlet/Outlet |
|-------|-----------|--------------|
| GG20 | 20 (1.26) | 2" (50mm) |
| GG25 | 25 (1.58) | 2" (50mm) |
| GG35 | 35 (1.89) | 2" (50mm) |

WASTE WATER PUMPS



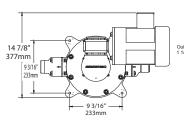


SOLIDS HANDLING DIAPHRAGM PUMP

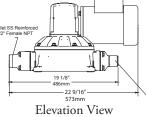
- •Self-priming to 10 Ft
- •1-1/2" Male NPT Inlet 1-1/2" Female NPT Discharge
- Dry Run Capability
- •Reinforced Polypropylene Construction
- •Neoprene Diaphragms and Valves
- •316 Stainless Steel Shaft and Hardware
- •Washdown Duty Motors

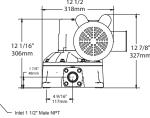
| PART# | VOLTAGE | AMPS | Breaker Size |
|-------------|--------------------------|---------|--------------|
| TORTUGA PUN | | | |
| TOR-12 | 12VDC | 24 | 45 |
| TOR-24 | 24VDC | 12 | 25 |
| TOR-1P60 | 115/230 VAC 1ph 60hz | 8.8/4.4 | 15/10 |
| TOR-1P50 | 220VAC 1ph 50hz | 3.2 | 5 |
| TOR-3P60 | 208-230/440 VAC 3ph 60hz | 2.0/1.0 | 5 |
| TOR-3P50 | 220/380/440 VAC 3ph 50hz | 2.0/1.0 | 5 |

The Tortuga is an aggressive solids handling diaphragm pump constructed of a lightweight corrosion proof glass reinforced polypropylene. This pump is ideal for sewage, gray water, fish box and bilge applications where reliability is a premium. Its' solids handling and self-priming properties make it ideal for transferring waste from holding tanks into sewage treatment systems or overboard. All pumps are equipped with 1-1/2 inch NPT fittings for fast, easy installation.



Plan View





End View

PERFORMANCE

Delivery (Flow): 10 GPM (38 lpm) Max Suction lift: 10 ft. (3 m) Max Discharge (Head): 15 ft. (4.6 m) Weight: 43 lbs (19.5 kg)

These pumps are the ultimate sewage handling pumps. They get the tough jobs done quickly, quietly, and reliably. Ideal for holding tank discharge applications, transfer systems, and for batching sewage into our Tidal Wave Type II MSD's. These

pumps are an engineer's dream with their rugged

construction and non-clogging flow-thru design.

They make a great emergency bilge pump and are also





diaphragm pump

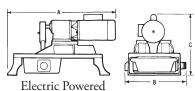
- •Quiet diaphragm operation
- •Able to pass large solids

•Can run dry without damage ideal for industrial applications such as ground water •12 foot suction lift capability remediation, abrasive fluid transfers, and dewatering. •2" inlet and discharge standard •10 foot discharge head •TEFC Motor SPECIFICATIONS

Electric motor (12/24V DC, 115 / 208 - 230V AC), or air powered. Other electric motor voltages available, just ask. Standard bronze construction.

| Model | Flow Rate GPM (lpm) | Voltage | Amps | Discharge Size | Construction | | |
|------------------|------------------------------|------------------------------------|---------|-------------------|----------------|--|--|
| Electric Powered | | | | | | | |
| 120ELB20AC200 | 20 (76) | 115/208-230V AC | 7.4/3.8 | 2" | Bronze/Hypalon | | |
| 120ELB2012200 | 20 (76) | 12VDC | 50 | 2" | Bronze/Hypalon | | |
| 120ELB2024200 | 20 (76) | 20 (76) 24VDC 25 2" Bronze/Hypalon | | | | | |
| Repair Kit | | | | | | | |
| 114N117120 | Bone Dry Hypalon Repair Kit* | | | | | | |

*Repair Kits consist of a replacement diaphragm,two valve assemblies, and two sealing washers.



30-3/4" (78.1 cm) A.Length 17" (43.2 cm) B.Width 16-1/2" (41.9 cm) C.Height D.Weight 112 lbs (51 kg)

WASTE WATER PUMPS





- •Passes solids up to 1-1/4" diameter
- •Composite pump body & impeller, 316 SS pump shaft & seal
- •2" FPT connections stainless steel reinforced Suction & Discharge
- •Max discharge of 30' (9m)
- •Max flow of 60 GPM (227 lpm)
- •Requires flooded suction
- •40 lbs (18 kg)
- •TEFC Washdown motor standard- other IP-56 and explosion proof options available.

THR - Thresher Discharge Pumps are perfect for applications involving holding tanks, gray water tanks, or discharge from sewage treatment systems, the Thresher is designed to thrash through wastewater. The marine composite pump body and impeller slurries waste, passes large solids, and runs dry without damage. The 316 stainless steel shaft and mechanical seal provides years of dry, trouble free service.

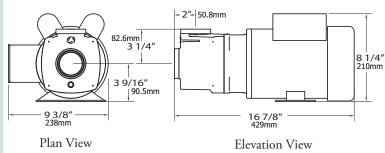
THR-HMX – Thresher Pumps are used in all TidalWave HMX Sewage Treatment Systems to provide continuous sewage circulation and maceration.

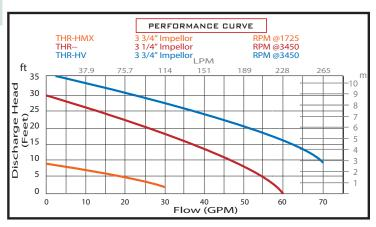
| PART# | DESCRIPTION | VOLTAGE | AMPS | RPM | Impellor | |
|----------------------------------|-------------------------|-------------------------|-------------|---------|-----------|--|
| THRESHER VORTEX SEWAGE | DISCHARGE PUMPS | | | | | |
| THR-1P60 | 3/4 HP PUMP | 115/230 VAC 1ph 60hz | 10/5.2-5 | 3450 | 3 1/4" | |
| THR-1P50 | 3/4 HP PUMP | 220VAC 1ph 50hz | 5.6 | 2850 | 3 1/4" | |
| THR-3P50 | 3/4 HP PUMP | 220/380VAC 3ph 50hz | 3/1.75 | 2850 | 3 1/4" | |
| THR-3P60 | 3/4 HP PUMP | 230/460VAC 3ph 60hz | 2.5-2.4/1.2 | 3450 | 3 1/4" | |
| THR-12 | 3/4 HP PUMP | 12VDC -Special Order | 58 | 3000 | 3 1/4" | |
| THR-24 | 3/4 HP PUMP | 24VDC -Special Order | 30 | 3000 | 3 1/4" | |
| THR-CIRC-1P60 | 1 HP PUMP | 115/230 VAC 1ph 60hz | 12/6.2-6 | 3450 | 3 1/4" | |
| THRESHER HMX VORTEX SEWAGE PUMPS | | | | | | |
| THR-HMX-1P60 | 1 HP PUMP | 115/230 VAC 1PH 60hz | 12.8/6.4 | 1725 | 3 3/4" | |
| THR-HMX-1P50-3.25 | 1 HP PUMP | 220VAC 1ph 50hz | 13.2/6.6 | 2850 | 3 1/4" | |
| THR-HMX-3P50-3.25 | 1 HP PUMP | 220/380VAC 3ph 50hz | 4.2/2.4 | 2850 | 3 1/4" | |
| THR-HMX-3P50-3.25-IP56* | 3/4 HP PUMP | 190/380VAC 3ph 50hz | 2.4/1.2 | 2850 | 3 1/4" | |
| THR-HMX-3P60 | 1 HP PUMP | 208-230/460VAC 3ph 60hz | 3.8-3.6/1.9 | 1725 | 3 3/4" | |
| THR-HMX-HV-3P60 | 3 HP PUMP | 208-230/460VAC 3ph 60hz | 8.1-7.6/3.8 | 3450 | 3 3/4" | |
| HIGH VOLUME THRESHER VO | RTEX SEWAGE PUMPS | | | | | |
| THR-HV-1P60 | 2 HP PUMP | 115/230 VAC 1PH 60hz | 20/11.4-10 | 3450 | 3 3/4" | |
| THR-HV-3P60 | 2 HP PUMP | 230/460VAC 3ph 60hz | 5.7-5.4/2.7 | 3450 | 3 3/4" | |
| THR-3P50-3.75-IP56-SS* | 1 1/2 HP PUMP | 190/380VAC 3ph 50hz | 5.8/2.9 | 2900 | 3 3/4" | |
| HV STAINLESS STEEL IMPELLO | OR THRESHER VORTEX SEWA | GE PUMPS* 41 | /4" SS Impe | lor | | |
| THR-114615-4.25 | 3 HP PUMP | 230/460VAC 3ph 60hz | 8.4-7.6/3.8 | 3450 | 4 1/4" SS | |
| CIRC = Circulation | HV = High Volume | Note: H | V motor len | ths may | / vary | |

* Special Applications
THR-114615-4.25 curve

25
20
P 15
S 1 10
5
0 10 20 30 40 50 60 70 80

GPM





WASTE WATER PUMPS

LIFT STATIONS

Lift stations available in custom sizes, are constructed of steel or 5083 aluminum. All types of options availible, from submersible pumps that are platform-mounted and attached to the lid for easy removal to skid mounted corrosion proof poly tanks, and explosion proof pumps. All have a ceramic coating inside and out for long life. Programmable control box permits monitoring of fluid level. *Call Headhunter for your particular application.*

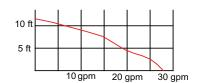




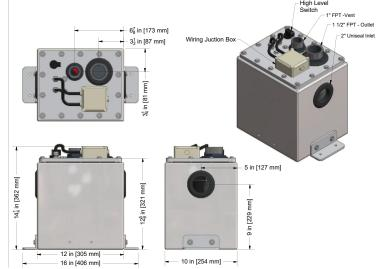
Custom Lift Station with Lid Mounted Pump

HHLS2

Automatic sewage transfer system comprising small polyethylene tank; composite sewage pump; vertical sump switch to automate the operation; gasketed P.V.C access hatch with SS fasteners. System also includes a secondary, pneumatically operated high level switch with normally open and normally closed connections to interface with our MO-4000 or a ship's monitoring system.



Hose







Applications

- Black Water Discharge & Transfer Toilet Pressure Supply Holding Tank Vents Freshwater Tank Vents Freshwater Suction and Pressure Distribution Gray Water Drains
- Gray Water Tank Vents

Features

- Super Flexible Construction
- Superior Odor Impermeability.
- Exceeds the specification of NSF 61 drinking water system components
- Max Temperature: 200F (94C). Will not degrade in high temperature engine room environments.
- EPDM Shell: Provides superior Ozone resistant external liner
- BUTYL Shell: Provides a smooth anti-microbial food grade inner liner.

Headhunter Great White™ Super Premium Water/Sanitation Hose is an engineered hose developed especially for the rigors of the harsh marine environment. A specially formulated liner constructed of anti-microbial food quality butyl polymer provides an impermeable odor barrier. A double steel wire helix and high tensile fabric reinforcement provide extreme flexibility for ease of installation and a snow white EPDM abrasion resistant jacket provide superior Ozone resistance not found in conventional sanitation hoses.

| No. | I.D. | Working Pressure | Bending Radius | Coil Length |
|----------|-------------|------------------|----------------|-------------------|
| GWH-750 | 3/4" (19mm) | 100psi (7 Bar) | 2" (50mm) | 100 ft. (30.48mt) |
| GWH-1000 | 1" (25mm) | 100psi (7 Bar) | 3" (75mm) | 100 ft. (30.48mt) |
| GWH-1500 | 1½"(38mm) | 100psi (7 Bar) | 3 1/2" (90mm) | 50 ft. (15.24mt) |
| GWH-1780 | 17/8"(48mm) | 100psi (7 Bar) | 5 1/4" (134mm) | 50 ft. (15.24mt) |
| GWH-2000 | 2"(51mm) | 100psi (7 Bar) | 6" (153mm) | 50 ft. (15.24mt) |

CONSUMABLES





Cleaning toilets is a Breeze with this new biologically active formula. Breeze contains special enzymes and microorganisms in a super effective mixture engineered to give toilets, sinks, and showers a fresh gleam, clean smell and brilliant shine. Put Breeze's unique mix of waste-degrading bacteria and cleaning agents to work on all your bathroom surfaces and improve the performance of your biological sewage treatment at the same time. Available in one quart bottle, twelve bottles per case.



Reveille -WASTE DEGRADER

WAKE UP THE POWER OF NATURE!

Reveille contains over 3/4 million microorganisms per ounce. Scientifically designed to digest wastes, clear drains, and eliminate offensive odors. Optimizing the performance of your sanitary system has never been easier. Simply pour Reveille into drains, shower sumps, toilets, and holding tanks. No mess, no fuss. Available in 22 ounce bottle, twelve bottles per case.





Finally, a wastewater disinfectant that is safe and easy to prepare. Disinfection is a necessary step in all wastewater

treatment systems. When dropped in a tank of water, this tablet fizzes to dissolve and mix itself, thus creating a safe, non-caustic, and non-irritating disinfectant solution. This solution is injected into the final stage of our Marine Sanitation Device. These tablets are compact, release no odor while in storage and are safe for air transport. This sanitizer is the product of choice for killing those nasty fecal coliform and other pathogenic bacteria, viruses, and offensive odors. One jug with 100 tablets will last for over one year when used with our 50 gal/day sewage treatment system.

Effersan 100 100 Tablet Container



Put a predator in your tank

An all-natural specialized blend of bacterial cultures and nutrients specifically selected for their ability to degrade typical marine and institutional sewage. This synergistic mix of facultative bacteria (both aerobic & anaerobic bacteria) generates a variety of enzymes to help break down starch, fat, oil, grease, protein, and cellulose found in the waste stream. Reduce odors and solids, and improving biological activity in your sewage treatment system the natural way. For peak treatment system performance flush four one ounce bags / 50 gallons of treatment capacity at startup, and add one additional pouch every two weeks. Available in a 20-count plastic container.

Piranha 20 20 pack bottle

Sewage Conditioning Powder & Tablets



Crystalline is a proprietary dry chemical agent that is mixed with water to form a sewage conditioning solution. Available in powder or tablet form. The Crystalline sewage conditioning solution is the initial part of the entire 2010 Tidal Wave HMX process. Crystalline is safe to handle, ship, and transport and is available in 40 lb buckets.

Crystalline Powder in 40 lb bucket

TW-HMX-CD.140 Part #

Crystalline Toilet Tablets with 10 toilet baskets in 40 lb bucket

TW-HMX-CDT.140 Part #

12 Crystalline Toilet Tablets in 7.2 lb bucket Part # TW-HMX-CDT.12



Coco Clean carbon media refill uses a specially designed granular carbon to mitigate chemical oxygen demand, chlorine, chlorine by-products, and odor from treated effluent while maximizing service intervals. Coco Clean is safe to handle, ship, and transport and is available in 3 gallon cartrige replacement 20 lb buckets and 200 lb. drums.

20 lb Bucket

TW-HMX-CC.15 Part #

200 lb Drum Part #

TW-HMX-CC.200



TOILETS











WATER PRESSURE SYSTEMS























